



HARBOUR SIDE DINING CHAIR COLLECTION
Designed by *Norm Architects*

HARBOUR SIDE DINING CHAIR, STEEL BASE, PLASTIC Designed by *Norm Architects*

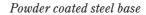


Dining chair with bare shell set on a powder coated steel base.

PRODUCT OPTIONS









TECHNICAL SPECIFICATIONS

PRODUCT TYPE Dining chair

ENVIRONMENT Indoor

COLLI 1

DIMENSIONS H: 81 cm / 31,9" SH: 48 cm / 18,8" D: 55,5 cm / 21,9" W: 52 cm / 20,5"

PRODUCTION PROCESS

The shell is made from injection moulded polypropylene with fibreglass. Steel base is made from bent powder coated steel tubes.

COLOUR

Shell
Black (RAL 9011)
Burned red (RAL 8015)
Khaki (RAL 1011)
Light grey (RAL 9002)
Olive (RAL 7002)
White (RAL 9016)

Steel base Black (RAL9005)

GLOSS Gloss 10-20

MATERIALS

Shell 85% polypropylene, 15% fibreglass

Steel base Powder coated steel WEIGHT 12 kg / 26,5 lb

TEST EN1022:2005, L2 EN16139:2013, L2

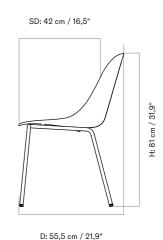
CERTIFICATIONS

Declare.

PACKAGING TYPE Brown box

PACKAGING MEASUREMENTS (H \times W \times D) 86 cm \times 62 cm \times 65 cm / 34" \times 24,4" \times 25,6"





HARBOUR SIDE DINING CHAIR, STEEL BASE, UPHOLSTERED Designed by *Norm Architects*



Dining chair with upholstered shell set on a powder coated steel base. All Harbour chairs have been upgraded with extra foam in the seat for better sitting comfort, increasing from 15 mm in thickness to 25 mm.

PRODUCT OPTIONS

Shell



WITH UPHOLSTERY

Powder coated steel base



Spec options

Available in fabrics from our upholstery programme. Standard lead times apply.

For custom upholstery, please refer to the guiding textile/leather consumption: COM: 1,27 m / 1,397 yds COL: $2\ m^2$ / 21,54 sqft

Prices excl. custom upholstery are equal to Price Category 1 Textile or Leather. Contact Sales support for approval of custom upholstery and to place your order.

The above textile consumption is only valid for textile rolls with a width equal to or greater than 140 cm. For smaller textile rolls, please contact Sales Support for guidance. For textile with pattern, please expect a higher usage for correct pattern fitting. Please contact Sales Support for guidance.

TECHNICAL SPECIFICATIONS

PRODUCT TYPE Dining chair

ENVIRONMENT Indoor

COLLI

DIMENSIONS H: 81 cm / 31,9" SH: 48 cm / 18,8" D: 55,5 cm / 21,9" W: 52 cm / 20,5"

PRODUCTION PROCESS

The shell is made from injection moulded polypropylene with fibreglass. Steel base is made from bent powder coated steel tubes.

COLOUR

Shell with upholstery
Dependent upon selected upholstery

Steel base Black (RAL9005)

GLOSS Gloss 10-20

MATERIALS

Shell 85% polypropylene, 15% fibreglass

Upholstered shell foam CAL117 50 kg / 50N and 40 kg / 60N

Steel base Powder coated steel WEIGHT 12 kg / 26,5 lb

TEST EN1022:2005, L2 EN16139:2013, L2

CERTIFICATIONS

Declare.

PACKAGING TYPE Brown box

PACKAGING MEASUREMENTS (H × W × D) $86~\mathrm{cm} \times 62~\mathrm{cm} \times 65~\mathrm{cm} / 34" \times 24,4" \times 25,6"$



HARBOUR SIDE DINING CHAIR, OAK BASE, PLASTIC Designed by Norm Architects



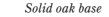
Dining chair with upholstered shell set on a powder coated steel base. All Harbour chairs have been upgraded with extra foam in the seat for better sitting comfort, increasing from 15 mm in thickness to 25 mm.



PRODUCT OPTIONS









NATURAL OAK





PRODUCT TYPE

Dining chair

ENVIRONMENT Indoor

COLLI

DIMENSIONS H: 81 cm / 31,9" SH: 48 cm / 18,8" D: 57,5 cm / 22,6" W: 50 cm / 19,7"

PRODUCTION PROCESS

The shell is made from injection moulded polypropylene with fibreglass. Wood base is made of CNC-cut and turned oak parts.

TECHNICAL SPECIFICATIONS

COLOUR

ShellBlack (RAL 9011) Burned red (RAL 8015) Khaki (RAL 1011) Light grey (RAL 9002) Olive (RAL 7002) White (RAL 9016)

Oak base Natural oak Dark stained oak Black oak

GLOSS Gloss 10-20

MATERIALS

85% polypropylene, 15% fibreglass

Oak base

Solid oak with matte lacquer, dark stained oak or black painted oak

WEIGHT 11 kg / 24,3lb

TEST EN1022:2005, L2 EN16139:2013, L2

CERTIFICATIONS Crafted from FSC certified oak

Declare.

PACKAGING TYPE Brown box

PACKAGING MEASUREMENTS $(H \times W \times D)$ 86 cm × 62 cm × 65 cm / 34" × 24,4" × 25,6"

MATERIALS & MAINTENANCE Please visit audocph.com for materials, care and maintenance instructions.





D: 57,5 cm / 22,6"

HARBOUR SIDE DINING CHAIR, OAK BASE, UPHOLSTERED Designed by *Norm Architects*



Dining chair with upholstered shell set on a solid oak base. All Harbour chairs have been upgraded with extra foam in the seat for better sitting comfort, increasing from 15 mm in thickness to 25 mm.

PRODUCT OPTIONS

Shell



WITH UPHOLSTERY

Solid oak base







BLACK OAK

NATURAL OAK

DARK STAINED OAK

Spec options

Available in fabrics from our upholstery programme. Standard lead times apply.

For custom upholstery, please refer to the guiding textile/leather consumption: COM: 1,27 m / 1,397 yds COL: $2\ m^2$ / 21,54 sqft

Prices excl. custom upholstery are equal to Price Category 1 Textile or Leather. Contact Sales support for approval of custom upholstery and to place your order.

The above textile consumption is only valid for textile rolls with a width equal to or greater than 140 cm. For smaller textile rolls, please contact Sales Support for guidance. For textile with pattern, please expect a higher usage for correct pattern fitting. Please contact Sales Support for guidance.

TECHNICAL SPECIFICATIONS

PRODUCT TYPE Dining chair

ENVIRONMENT Indoor

COLLI

DIMENSIONS H: 81 cm / 31,9" SH: 48 cm / 18,8" D: 57,5 cm / 22,6" W: 50 cm / 19,7"

PRODUCTION PROCESS

The shell is made from injection moulded polypropylene with fibreglass. Wood base is made of CNC-cut and turned oak parts.

COLOUR

Shell with upholstery
Dependent upon selected upholstery

Oak base Natural oak Dark stained oak Black oak

GLOSS Gloss 10-20

MATERIALS

Shell 85% polypropylene, 15% fibreglass

Upholstered shell foam CAL117 50 kg / 50N and 40 kg / 60N

Oak base
Solid oak with matte lacquer, dark stained
oak or black painted oak

WEIGHT 11 kg / 24,3lb

TEST EN1022:2005, L2 EN16139:2013, L2

CERTIFICATIONS Crafted from FSC certified oak

Declare.

PACKAGING TYPE Brown box

PACKAGING MEASUREMENTS (H × W × D) $86 \text{ cm} \times 62 \text{ cm} \times 65 \text{ cm} / 34" \times 24,4" \times 25,6"$

MATERIALS & MAINTENANCE

Please visit audocph.com for materials, care and maintenance instructions.





HARBOUR SIDE DINING CHAIR, STAR BASE W/SWIVEL, PLASTIC Designed by Norm Architects



Dining chair with upholstered shell set on a solid oak base. All Harbour chairs have been upgraded with extra foam in the seat for better sitting comfort, increasing from 15 mm in thickness to 25 mm.



PRODUCT OPTIONS



Star base







POLISHED ALUMINIUM

TECHNICAL SPECIFICATIONS

PRODUCT TYPE Dining chair

COLLI

ENVIRONMENT Indoor

DIMENSIONS H: 81 cm / 31,5" SH: 48 cm / 18,8" D: 54,5 cm / 21,5" W: 50 cm / 19,7"

PRODUCTION PROCESS

The shell is made using injection moulded polypropylene with fibreglass. The star base is die-cast aluminium and the column is made of extruded aluminium.

All new Harbour Dining Chairs with a swivel base or swivel with return have been upgraded with QuickClick gliders, as used on all other chairs in our collection.

The chairs are delivered with the plastic gliders attached and come with a bag of supplementary felt castors that allow you to easily switch from plastic to felt.

COLOUR

ShellBlack (RAL 9011) Burned red (RAL 8015) Khaki (RAL 1011) Light grey (RAL 9002) Olive (RAL 7002) White (RAL 9016)

BaseBlack (RAL 9005) Polished aluminium

GLOSS Gloss 10-20

MATERIALS

85% polypropylene, 15% fibreglass

Cast, extruded aluminium

WEIGHT 13 kg / 28,7 lb

TEST EN 1022:2005, L2 EN 1639:2013, L2

CERTIFICATIONS

Declare.

PACKAGING TYPE Brown box

PACKAGING MEASUREMENTS $(H \times W \times D)$ 86 cm × 65 cm × 65 cm / 34" × 25,6" × 25,6"





D: 54,5 cm / 21,5"

昊

HARBOUR SIDE DINING CHAIR, STAR BASE W/SWIVEL, UPHOLSTERED Designed by Norm Architects

Dining chair with upholstered shell set on a polished aluminium or black powder coated aluminium star base with swivel. All Harbour chairs have been upgraded with extra foam in the seat for better sitting comfort, increasing from 15 mm in thickness to 25 mm.



PRODUCT OPTIONS

Shell



WITH UPHOLSTERY

Star base







POLISHED ALUMINIUM

Spec options

Available in fabrics from our upholstery programme. Standard lead times apply.

For custom upholstery, please refer to the guiding textile/leather consumption: COM: 1,27 m / 1,397 yds COL: $2\ m^2$ / 21,54 sqft

Prices excl. custom upholstery are equal to Price Category 1 Textile or Leather. Contact Sales support for approval of custom upholstery and to place your order.

The above textile consumption is only valid for textile rolls with a width equal to or greater than 140 cm. For smaller textile rolls, please contact Sales Support for guidance. For textile with pattern, please expect a higher usage for correct pattern fitting. Please contact Sales Support for guidance.

TECHNICAL SPECIFICATIONS

PRODUCT TYPE Dining chair

COLLI

ENVIRONMENT Indoor

DIMENSIONS H: 81 cm / 31,5" SH: 48 cm / 18,8" D: 54,5 cm / 21,5" W: 50 cm / 19,7"

PRODUCTION PROCESS

The shell is made using injection moulded polypropylene with fibreglass. The star base is die-cast aluminium and the column is made of extruded aluminium.

All new Harbour Dining Chairs with a swivel base or swivel with return have been upgraded with QuickClick gliders, as used on all other chairs in our collection.

The chairs are delivered with the plastic gliders attached and come with a bag of supplementary felt castors that allow you to easily switch from plastic to felt. COLOUR

Shell with upholstery
Dependent upon selected upholstery

Base Black (RAL 9005) Polished aluminium

GLOSS Gloss 10-20

MATERIALS

Shell 85% polypropylene, 15% fibreglass

Upholstered shell foam CAL117 50 kg / 50N and 40 kg / 60N

Base Cast, extruded aluminium

WEIGHT 13 kg / 28,7 lb TEST EN 1022:2005, L2 EN 1639:2013, L2

CERTIFICATIONS

Declare.

PACKAGING TYPE Brown box

PACKAGING MEASUREMENTS (H \times W \times D) 86 cm \times 65 cm \times 65 cm / 34" \times 25,6" \times 25,6"

MATERIALS & MAINTENANCE Please visit audocph.com for materials, care and maintenance instructions.



D: 54,5 cm / 21,5"



HARBOUR SIDE DINING CHAIR, STAR BASE, SWIVEL W/RETURN, PLASTIC Designed by *Norm Architects*

Dining chair with upholstered shell set on a polished aluminium or black powder coated aluminium star base with swivel. All Harbour chairs have been upgraded with extra foam in the seat for better sitting comfort, increasing from 15 mm in thickness to 25 mm.



PRODUCT OPTIONS



Star base







POLISHED ALUMINIUM

PRODUCT TYPE Dining chair

COLLI

ENVIRONMENT Indoor

DIMENSIONS H: 81 cm / 31,5" SH: 48 cm / 18,8" D: 54,5 cm / 21,5" W: 50 cm / 19,7"

PRODUCTION PROCESS

The shell is made using injection moulded polypropylene with fibreglass. The star base is die-cast aluminium and the column is made of extruded aluminium.

All new Harbour Dining Chairs with a swivel base or swivel with return have been upgraded with QuickClick gliders, as used on all other chairs in our collection.

The chairs are delivered with the plastic gliders attached and come with a bag of supplementary felt castors that allow you to easily switch from plastic to felt.

COLOUR

Shell
Black (RAL 9011)
Burned red (RAL 8015)
Khaki (RAL 1011)
Light grey (RAL 9002)
Olive (RAL 7002)
White (RAL 9016)

TECHNICAL SPECIFICATIONS

Base Black (RAL 9005) Polished aluminium

GLOSS Gloss 10-20

MATERIALS

Shell 85% polypropylene, 15% fibreglass

Base
Cast, extruded aluminium

WEIGHT 13 kg / 28,7 lb

TEST EN 1022:2005, L2 EN 1639:2013, L2

CERTIFICATIONS

Declare.

PACKAGING TYPE Brown box

PACKAGING MEASUREMENTS (H \times W \times D) 86 cm \times 65 cm \times 65 cm / 34" \times 25,6" \times 25,6"

MATERIALS & MAINTENANCE

Please visit audocph.com for materials, care and maintenance instructions.





D: 54,5 cm / 21,5"





Dining chair with upholstered shell set on a polished aluminium or black powder coated aluminium star base with return swivel. All Harbour chairs have been upgraded with extra foam in the seat for better sitting comfort, increasing from 15 mm in thickness to 25 mm.



PRODUCT OPTIONS

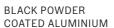
Shell



WITH UPHOLSTERY

Star base







POLISHED ALUMINIUM

Spec options

Available in fabrics from our upholstery programme. Standard lead times apply.

For custom upholstery, please refer to the guiding textile/leather consumption: COM: 1,27 m / 1,397 yds COL: 2 m² / 21,54 sqft

Prices excl. custom upholstery are equal to Price Category 1 Textile or Leather. Contact Sales support for approval of custom upholstery and to place your order.

The above textile consumption is only valid for textile rolls with a width equal to or greater than 140 cm. For smaller textile rolls, please contact Sales Support for guidance. For textile with pattern, please expect a higher usage for correct pattern fitting. Please contact Sales Support for guidance.

TECHNICAL SPECIFICATIONS

PRODUCT TYPE Dining chair

COLLI

ENVIRONMENT Indoor

DIMENSIONS H: 81 cm / 31,5" SH: 48 cm / 18,8" D: 54,5 cm / 21,5" W: 50 cm / 19,7"

PRODUCTION PROCESS

The shell is made using injection moulded polypropylene with fibreglass. The star base is

die-cast aluminium and the column is made of extruded aluminium.

All new Harbour Dining Chairs with a swivel base or swivel with return have been upgraded with QuickClick gliders, as used on all other chairs in our collection.

The chairs are delivered with the plastic gliders attached and come with a bag of supplementary felt castors that allow you to easily switch from plastic to felt.

COLOUR

Shell with upholstery Dependent upon selected upholstery

Black (RAL 9005) Polished aluminium

GLOSS Gloss 10-20

MATERIALS

Shell85% polypropylene, 15% fibreglass

Upholstered shell foam CAL117 50 kg / 50N and 40 kg / 60N

Cast, extruded aluminium

WEIGHT 13 kg / 28,7 lb

TEST EN 1022:2005, L2 EN 1639:2013, L2

CERTIFICATIONS

Declare.

PACKAGING TYPE Brown box

PACKAGING MEASUREMENTS $(H \times W \times D)$ 86 cm × 65 cm × 65 cm / 34" × 25,6" × 25,6"

MATERIALS & MAINTENANCE Please visit audocph.com for materials, care and maintenance instructions.



D: 54,5 cm / 21,5"



HARBOUR SIDE DINING CHAIR, STAR BASE, W/CASTERS, PLASTIC Designed by *Norm Architects*

Dining chair with bare shell set on a polished aluminium or black powder coated aluminium star base with casters.

PRODUCT OPTIONS





LIGHT GREY



Star base with casters







WHITE

BLACK POWDER COATED ALUMINIUM

POLISHED ALUMINIUM

TECHNICAL SPECIFICATIONS

PRODUCT TYPE Dining chair

COLLI

ENVIRONMENT Indoor

DIMENSIONS H: 81 cm / 31,5" SH: 48 cm / 18,8" D: 55,5 cm / 21,9" W: 50 cm / 19,7"

PRODUCTION PROCESS

The shell is made using injection moulded polypropylene with fibreglass. The star base is die-cast aluminium and the column is made of extruded aluminium.

COLOUR

Shell without upholstery Black (RAL 9011) Burned red (RAL 8015) Khaki (RAL 1011) Light grey (RAL 9002) Olive (RAL 7002) White (RAL 9016)

Base Black (RAL 9005) Polished aluminium

GLOSS Gloss 10-20

MATERIALS

Shell 85% polypropylene, 15% fibreglass

Cast, extruded aluminium.

Casters for powder coated base PA6, PUR

Casters for polished aluminium base Aluminium, PA6, PUR

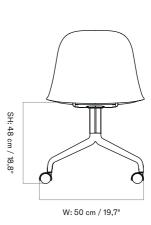
WEIGHT 14 kg / 30,9 lb TEST N/A

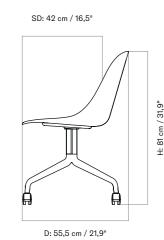
CERTIFICATIONS

Declare.

PACKAGING TYPE Brown box

PACKAGING MEASUREMENTS (H \times W \times D) 86 cm \times 65 cm \times 65 cm / 34" \times 25,6" \times 25,6"







HARBOUR SIDE DINING CHAIR, STAR BASE, W/CASTERS, UPHOLSTERED Designed by *Norm Architects*

Dining chair with upholstered shell set on a polished aluminium or black powder coated aluminium star base with casters. All Harbour chairs have been upgraded with extra foam in the seat for better sitting comfort, increasing from 15 mm in thickness to 25 mm.



PRODUCT OPTIONS

Shell



WITH UPHOLSTERY

Star base







POLISHED ALUMINIUM

Spec options

Available in fabrics from our upholstery programme. Standard lead times apply.

For custom upholstery, please refer to the guiding textile/leather consumption: COM: 1,27 m / 1,397 yds COL: $2 \text{ m}^2 / 21,54 \text{ sqft}$

Prices excl. custom upholstery are equal to Price Category 1 Textile or Leather. Contact Sales support for approval of custom upholstery and to place your order.

The above textile consumption is only valid for textile rolls with a width equal to or greater than 140 cm. For smaller textile rolls, please contact Sales Support for guidance. For textile with pattern, please expect a higher usage for correct pattern fitting. Please contact Sales Support for guidance.

TECHNICAL SPECIFICATIONS

PRODUCT TYPE Dining chair

COLLI

ENVIRONMENT Indoor

DIMENSIONS H: 81 cm / 31,5" SH: 48 cm / 18,8" D: 55,5 cm / 21,9" W: 50 cm / 19,7"

PRODUCTION PROCESS

The shell is made using injection moulded polypropylene with fibreglass. The star base is die-cast aluminium and the column is made of extruded aluminium.

COLOUR

Shell with upholstery Dependent upon selected upholstery

Black (RAL 9005) Polished aluminium

GLOSS Gloss 10-20

MATERIALS

Shell85% polypropylene, 15% fibreglass

Upholstered shell foam CAL117 50 kg / 50N and 40 kg / 60N

Cast, extruded aluminium.

Casters for powder coated base PA6, PUR

Casters for polished aluminium base Aluminium, PA6, PUR

WEIGHT 14 kg / 30,9 lb

TEST N/A

CERTIFICATIONS

Declare.

PACKAGING TYPE Brown box

PACKAGING MEASUREMENTS $(H \times W \times D)$ 86 cm × 65 cm × 65 cm / 34" × 25,6" × 25,6"



W: 50 cm / 19,7"

